

keep moving forward

91 EXPRESS LANES FISCAL YEAR 2019-20 ANNUAL REPORT





Life just threw us a curve. But we stayed strong and helped keep optimism alive with miles of certainty in uncertain times, moving us safely along to once again look forward to all the journeys to come.





Introduction

In these unprecedented times, the 91 Express Lanes provides unwavering reliability to those who journey on this 18-mile alternative transportation corridor between Orange and Riverside counties. The world has changed, yet the 91 Express Lanes continues to move forward with dependable availability, current improvements, and plans for a future that's just down the road.

Certainly, usage has been impacted by the coronavirus (COVID-19) pandemic. In mid-March, a state order to stay home reduced travel on the 91 Express Lanes and every road in California. At the end of the fiscal year, traffic was down 14.6 percent and gross potential revenue was down 10.3 percent.

Prior to that time, however, the managed lanes were on track to achieve the impressive growth results consistently made throughout the 17 years of ownership by the Orange County Transportation Authority (OCTA). In February, year-to-date total trips were up 3.3 percent and gross potential toll revenue had risen 5.6 percent above that of the previous year.

Despite the pandemic, progress continued this past fiscal year as planned. Installation of the new 6C tolling technology was completed and the contract for a new state-of-the-art back office system was executed. The 91 Express Lanes has always looked toward the future while offering a safe, dependable travel alternative that customers rely on every single day.

In 2003, OCTA transformed a 10-mile area in the median of State Route 91 (SR-91) into one of the world's most iconic toll roads. An additional eight miles of the 91 Express Lanes, operated by the Riverside County Transportation Commission (RCTC), opened in March 2017.

Contents

Introduction	3
A Message from the CEO	5
6C Transponders	7
Service Improvements	9
Future Improvements	11
Bond Ratings	13
Management's Discussion and Analysis	18
Financial Statements	21
Notes to the Financial Statements	23
Directors and Officers	31



a message from the ceo



Dear Friend,

I hope this message finds you well during this challenging time.

The Orange County Transportation Authority has managed the original 10 miles of the 91 Express Lanes with great success since acquiring it in 2003. Our conservative approach, careful debt management, and continuous improvements have earned the respect of the financial community and the loyalty of our customers. These practices will also allow the 91 Express Lanes to weather the storm of COVID-19.

Yes, there have been impacts. Although the 91 Express Lanes was experiencing all-time highs in traffic and revenues before COVID-19, traffic volumes are down 14.6 percent and gross potential toll revenues have decreased by 10.3 percent during this fiscal year.

Yet because we prepared in advance for the unexpected, I'm proud to say that the 91 Express Lanes continues, as always, to meet all of its financial obligations while progressing as planned with improvements that provide steadfast, predictable, safe travel. These include issuing new transponders, moving forward with a new back-office system, and funding projects that improve transportation along the State Route 91 corridor.

During the pandemic, we made a number of adjustments to keep people safe, reduce the financial pressure on our customers, and remain fiscally responsible. The toll policy was temporarily modified to stop automatic toll increases and customer account maintenance fees were waived. To maintain social distancing, reduce opportunity for contagion, and respond to adjusted demand, we closed the walk-up customer service center. Of course, we maintained the customer assistance patrols at current levels to provide the safety support our travelers rely on and expect.

I don't know what the future will bring, but I do know that you can continue to rely on the 91 Express Lanes. With our careful management, the 91 Express Lanes will continue to benefit travelers throughout the region as they look forward to the journeys ahead.

Sincerely,

Darrell E. Johnson Chief Executive Officer Orange County Transportation Authority



one innovation after another delivers on our reputation for reliability.

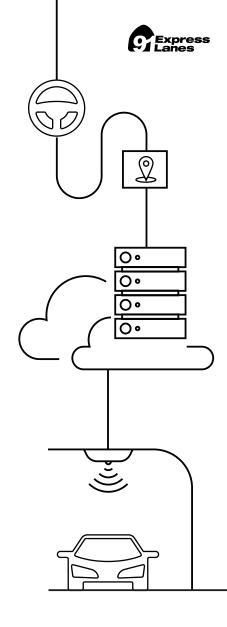


Cutting-edge technology for seamless travel and improved savings.

When it comes to technological innovation, the 91 Express Lanes has always led the world with pioneering innovations like congestion management pricing and electronic tolling. These are just two of the things that make the 91 Express Lanes the route of choice for customers who value safety, reliability, and predictability.

That drive to improve continues. Along the entire 18-mile span of the 91 Express Lanes in Orange and Riverside counties, installation was completed this year of a new electronic toll and traffic management system at the gantries. Called 6C, this industry-standard tolling technology mandated by the state requires new transponders. Approximately 120,000 have already been issued.

Because 6C transponders are lighter and less expensive to produce and distribute than traditional versions, the savings are being passed on to customers through simplified account plans.





Coming soon: A new back office for more transactional efficiency.

When they're moving confidently along the 91 Express Lanes, it's a good bet that drivers aren't thinking about the managerial underpinnings of the managed lanes. And that's a good thing.

Necessary functions such as account management have always been seamless, allowing customers to simply enjoy the ongoing reliability of an essential route to work, errands, family and friends. And next year, thanks to a newly executed contract, back office processes will get an update that will make them even better.

Coming in 2021, the new state-of-the-art back office system will incorporate features that will facilitate transaction management and provide an elevated customer service experience for travelers along all 18 miles of the 91 Express Lanes.

Customers know they can count on the 91 Express Lanes for dependability in everything from free-flowing traffic to smooth, no-hassle transactions.

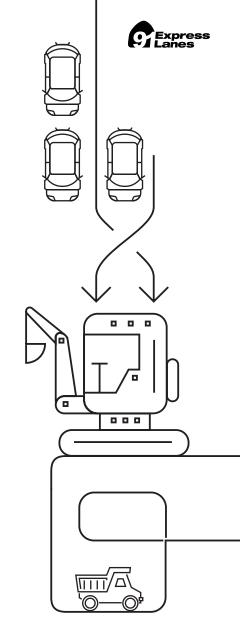
new projects is key to regional mobility.

Increasing capacity to serve a growing population.

OCTA is committed to improving regional mobility and has invested more than \$45.8 million in toll revenue for projects that improve area transportation, with additional funds held in reserve for future projects of this type. Also, OCTA has set aside additional separate funds for projects related to OC Go, also known as Measure M, Orange County's half-cent sales tax for transportation improvements.

In the past year, the OCTA Board of Directors authorized the use of 91 Express Lanes excess revenues for two eligible projects along the SR-91 corridor. Between State Route 55 and State Route 57, the three-phase Project I will increase freeway capacity, reduce congestion, and reduce weaving and merging between successive ramps at several interchanges. In conjunction with RCTC, Project J will add a sixth general purpose lane in each direction between State Route 241 and the Riverside County line.

Both projects will improve mobility in congested areas-to keep us moving forward wherever life takes us.



there's no denying that fiscal strength is best expressed in exceedingly high numbers.

TW B 661

4934052F

WALL^{11-21.}

Maintaining financial stability in unstable times.

Under OCTA's guidance, the 91 Express Lanes continues to be a reliable performer with fully funded reserves and annual toll revenues in excess of operating expenses. With reserves in place, the 91 Express Lanes is well positioned to weather the COVID-19 storm.

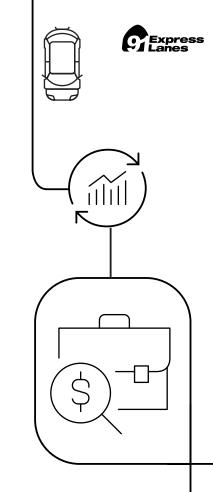
At the onset of the pandemic, the three major rating agencies placed the entire toll road sector on watch or negative outlook. Since then, Fitch Ratings has reaffirmed their A+ ratings for the 91 Express Lanes and Moody's Investors updated and maintained their A1 ratings. There have been no changes to the Standard and Poor's ratings of AA-.

A history of conservative investments, proactive management, and forward-thinking improvements will allow the 91 Express Lanes to continue offering the dependable, predictable, safe travel alternative that customers have relied on since 2003.

A+ Fitch

A1 Moody's Investors

AA- Standard and Poor's







Contents - Financials

Independent Auditor's Report	16
Independent Auditor's Report on Internal Control over Financial Reporting and on Compliance and Other Matters Based on an Audit of Financial Statements Performed in Accordance with <i>Government Auditing Standards</i>	17
Management's Discussion and Analysis	18
Financial Statements	
Statement of Net Position	21
Statement of Revenues, Expenses and Changes in Net Position	21
Statement of Cash Flows	22

Board of Directors Orange County Transportation Authority Orange, California

Report on the Financial Statements

We have audited the accompanying financial statements of the 91 Express Lanes Fund (91 EL), a major enterprise fund of the Orange County Transportation Authority (OCTA), as of and for the year ended June 30, 2020 and the related notes to the financial statements, which collectively comprise the 91 EL's financial statements as listed in the table of contents.

Management's Responsibility for the Financial Statements

Management is responsible for the preparation and fair presentation of these financial statements in accordance with accounting principles generally accepted in the United States of America; this includes the design, implementation, and maintenance of internal control relevant to the preparation and fair presentation of financial statements that are free from material misstatement, whether due to fraud or error.

Auditor's Responsibility

Our responsibility is to express an opinion on these financial statements based on our audit. We conducted our audit in accordance with auditing standards generally accepted in the United States of America and the standards applicable to financial audits contained in *Government Auditing Standards*, issued by the Comptroller General of the United States. Those standards require that we plan and perform the audit to obtain reasonable assurance about whether the financial statements are free from material misstatement.

An audit involves performing procedures to obtain audit evidence about the amounts and disclosures in the financial statements. The procedures selected depend on the auditor's judgment, including the assessment of the risks of material misstatement of the financial statements, whether due to fraud or error. In making those risk assessments, the auditor considers internal control relevant to the entity's preparation and fair presentation of the financial statements in order to design audit procedures that are appropriate in the circumstances, but not for the purpose of expressing an opinion on the effectiveness of the entity's internal control. Accordingly, we express no such opinion. An audit also includes evaluating the appropriateness of accounting policies used and the reasonableness of significant accounting estimates made by management, as well as evaluating the overall presentation of the financial statements.

We believe that the audit evidence we have obtained is sufficient and appropriate to provide a basis for our audit opinion.

Opinion

In our opinion, the financial statements referred to above present fairly, in all material respects, the financial position of the 91 EL, a major enterprise fund of OCTA, as of June 30, 2020, and the changes in its financial position and its cash flows thereof for the year then ended in accordance with accounting principles generally accepted in the United States of America.

Crowe LLP Independent Member Crowe Global

Emphasis of Matter

As discussed in Note 1, the financial statements present only the 91 EL and do not purport to, and do not, present fairly the financial position of OCTA as of June 30, 2020, the changes in its financial position, or, where applicable, its cash flows for the year then ended in accordance with accounting principles generally accepted in the United States of America. Our opinion is not modified with respect to this matter.

Other Matters | Supplementary Information

Our audit was conducted for the purpose of forming an opinion on the financial statements that collectively comprise the 91 EL's financial statements. The management's discussion and analysis, as listed in the table of contents, is presented for purposes of additional analysis and is not a required part of the financial statements. The information has not been subjected to the auditing procedures applied in the audit of the financial statements and accordingly, we do not express an opinion or provide any assurance on it.

Other Reporting Required by Government Auditing Standards

In accordance with *Government Auditing Standards*, we have also issued our report dated November 16, 2020 on our consideration of OCTA's internal control over financial reporting, as it relates to the 91 EL, and on our tests of its compliance with certain provisions of laws, regulations, contracts, and grant agreements and other matters. The purpose of that report is to describe the scope of our testing of internal control over financial reporting and compliance and the results of that testing, and not to provide an opinion on the effectiveness of OCTA's internal control over financial reporting or on compliance, as it relates to the 91 EL. That report is an integral part of an audit performed in accordance with *Government Auditing Standards* in considering OCTA's internal control over financial reporting and compliance, as it relates to the 91 EL.

Costa Mesa, California November 16, 2020

Crowe HP

16

INDEPENDENT AUDITOR'S REPORT ON INTERNAL CONTROL OVER FINANCIAL REPORTING AND ON COMPLIANCE AND OTHER MATTERS BASED ON AN AUDIT OF FINANCIAL STATEMENTS PERFORMED IN ACCORDANCE WITH *GOVERNMENT AUDITING STANDARDS*

Crowe LLP Independent Member Crowe Global

Board of Directors Orange County Transportation Authority Orange, California

We have audited, in accordance with the auditing standards generally accepted in the United States of America and the standards applicable to financial audits contained in *Government Auditing Standards* issued by the Comptroller General of the United States, the financial statements of the 91 Express Lanes Fund (91 EL), a major enterprise fund of the Orange County Transportation Authority (OCTA), as of and for the year ended June 30, 2020, and the related notes to the financial statements, which collectively comprise the 91 EL's financial statements, and have issued our report thereon dated November 16, 2020. As discussed in Note 1, the financial statements present only the 91 EL and do not purport to, and do not, present fairly the financial position of OCTA, the changes in its financial position, or where applicable, its cash flows in conformity with accounting principles generally accepted in the United States of America.

Internal Control Over Financial Reporting

In planning and performing our audit of the financial statements, we considered OCTA's internal control over financial reporting and compliance (internal control), as it relates to the 91 EL, as a basis for designing audit procedures that are appropriate in the circumstances for the purpose of expressing our opinion on the financial statements, but not for the purpose of expressing an opinion on the effectiveness of OCTA's internal control, as it relates to the 91 EL. Accordingly, we do not express an opinion on the effectiveness of OCTA's internal control, as it relates to the 91 EL.

A *deficiency in internal control* exists when the design or operation of a control does not allow management or employees, in the normal course of performing their assigned functions, to prevent, or detect and correct, misstatements on a timely basis. A *material weakness* is a deficiency, or a combination of deficiencies, in internal control, such that there is a reasonable possibility that a material misstatement of the entity's financial statements will not be prevented, or detected and corrected on a timely basis. A *significant deficiency* is a deficiency, or a combination of deficiencies, in internal control that is less severe than a material weakness, yet important enough to merit attention by those charged with governance.

Our consideration of internal control was for the limited purpose described in the first paragraph of this section and was not designed to identify all deficiencies in internal control that might be material weaknesses or significant deficiencies. Given these limitations, during our audit we did not identify any deficiencies in internal control that we consider to be material weaknesses. However, material weaknesses may exist that have not been identified.

Compliance and Other Matters

As part of obtaining reasonable assurance about whether the 91 EL's financial statements are free from material misstatement, we performed tests of its compliance with certain provisions of laws, regulations, contracts, and grant agreements, noncompliance with which could have a direct and material effect on the financial statements. However, providing an opinion on compliance with those provisions was not an objective of our audit, and accordingly, we do not express such an opinion. The results of our tests disclosed no instances of noncompliance or other matters that are required to be reported under *Government Auditing Standards*.

Purpose of this Report

The purpose of this report is solely to describe the scope of our testing of internal control and compliance and the results of that testing, and not to provide an opinion on the effectiveness of the entity's internal control or on compliance. This report is an integral part of an audit performed in accordance with *Government Auditing Standards* in considering the entity's internal control and compliance. Accordingly, this communication is not suitable for any other purpose.

Costa Mesa, California November 16, 2020

Crowe LLP

91 EXPRESS LANES FUND An Enterprise Fund of the Orange County Transportation Authority MANAGEMENT'S DISCUSSION AND ANALYSIS (UNAUDITED) For the Fiscal Year Ended June 30, 2020

As management of the 91 Express Lanes Fund (91 EL), an enterprise fund of the Orange County Transportation Authority, we offer readers of the 91 EL financial statements this narrative overview and analysis of the 91 EL's financial activities for the fiscal year ended June 30, 2020. We encourage readers to consider the information on financial performance presented in conjunction with the financial statements that begin on page 21.

Financial Highlights

- At the end of fiscal year 2019-20, the total net position of the 91 EL was \$264,320,837 and consisted of net investment in capital assets of \$42,050,844; restricted net position of \$14,446,979; and unrestricted net position of \$207,823,014. Net position increased \$15,413,888 during fiscal year 2019-20, which represents an increase of 6.2% from the fiscal year 2018-19 ending net position. The increase is primarily due to operating revenues in excess of operating expenses offset by bond interest expense.
- In fiscal year 2019-20, total operating revenues decreased by \$13,254,991, which represents a 23.1% decrease from the fiscal year 2018-19. The decrease in operating revenue is primarily due to a decrease in trips due to the coronavirus (COVID-19) pandemic and state orders to refrain from non-essential travel.
- Total operating expenses decreased by \$629,078, which represents a 3.4% decrease from fiscal year 2018-19, primarily due to a decrease in professional services related to collection fees.
- At the end of fiscal year 2019-20, transfers to other OCTA funds increased by \$14,514,850 compared to fiscal year 2018-19. The increase in transfers to other OCTA funds is primarily related to State Route (SR) 91 improvement projects.

Overview of the Financial Statements

This discussion and analysis is intended to serve as an introduction to the 91 EL's financial statements. The financial statements are comprised of the fund financial statements and notes to the financial statements.

The statement of net position presents information on all of the 91 EL's assets, deferred outflows of resources, deferred inflows of resources and liabilities, with the difference reported as net position. Over time, increases or decreases in net position may serve as a useful indicator of whether the financial position of the 91 EL is improving or deteriorating.

The statement of revenues, expenses and changes in net position presents information showing how the 91 EL's net position changed during the fiscal year. All changes in net position are reported as soon as the underlying event giving rise to the change occurs, regardless of the timing of related cash flows.

The 91 EL fund financial statements can be found on pages 21 - 22 of this report.

Notes to the financial statements provide additional information that is essential to a full understanding of the data provided in the financial statements. The notes to the financial statements can be found on pages 23 - 30 of this report.

91 Express Lanes Financial Analysis

As noted previously, net position may serve over time as a useful indicator of the 91 EL's financial position. At June 30, 2020, the 91 EL's net position was \$264,320,837, an increase of \$15,413,888 or 6.2% from June 30, 2019. Our analysis below focuses on net position (Table 1) and changes in net position (Table 2) of the 91 EL's financial activities.

91 EXPRESS LANES FUND

NET POSITION		TABLE 1
	2020	2019
Current and other assets	\$ 211,376,549	\$ 196,584,856
Restricted assets	25,245,504	24,827,256
Noncurrent receivables, net	11,411,077	17,415,800
Capital assets, net	122,669,328	125,364,052
Total assets	370,702,458	364,191,964
Total deferred outflows of resources	7,002,500	7,672,061
Current liabilities	21,384,612	23,893,630
Long-term liabilities	91,999,509	99,063,446
Total liabilities	113,384,121	122,957,076
Net position:		
Net investment in capital assets	42,050,844	37,799,192
Restricted	14,446,979	14,028,731
Unrestricted	207,823,014	197,079,026
Total net position	\$ 264,320,837	\$ 248,906,949

In fiscal year 2019-20, total assets increased by \$6,510,494 which represents an increase of 1.8% from fiscal year 2018-19, primarily due to an increase in cash and investments. Refer to note 4 for changes in capital assets. Total liabilities decreased by \$9,572,955 or 7.8% primarily due to principal payments during the fiscal year.

The 91 EL's net investment in capital assets was \$42,050,844 in fiscal year 2019-20 compared to \$37,799,192 in fiscal year 2018-19. The 91 EL's net position reflects its investment in capital assets (i.e., intangible assets; improvements; communications equipment; computer hardware and software; equipment, furniture and fixtures; and transponders), less any related outstanding debt used to acquire these assets. The 91 EL uses these capital assets to provide improved mobility for 91 EL customers and commuters along the SR-91 corridor. The increase of \$4,251,652 in net investment in capital assets was primarily due to a reduction in related outstanding debt used to acquire capital assets in addition to an increase in capital assets offset by depreciation and amortization of assets.

Restricted net position, representing resources subject to external restrictions on how they may be used, represented 5.5% of the total net position at June 30, 2020. The \$418,248 increase in restricted net position is related to investment activity in bond reserve accounts.

91 EXPRESS LANES FUND An Enterprise Fund of the Orange County Transportation Authority **MANAGEMENT'S DISCUSSION AND ANALYSIS (UNAUDITED)** For the Fiscal Year Ended June 30, 2020

Unrestricted net position represents the portion of net position that can be used to finance day-to-day operations without constraints established by debt covenants, enabling legislation, or other legal requirements. Unrestricted net position changed from \$197,079,026 at June 30, 2019 to \$207,823,014 at June 30, 2020. This increase of \$10,743,988 was primarily due to operating revenues in excess of operating expenses.

The analysis in Table 2 focuses on the changes in net position.

91 EXPRESS LANES FUND CHANGES IN NET POSITION		TABLE 2
	2020	2019
Revenues:		
Operating revenues:		
Tolls, fees, and fines	\$ 44,161,245	\$ 57,416,236
Operating expenses:		
Management and operational services	6,559,905	6,556,033
Administrative overhead	2,996,585	2,834,881
Other operating expenses	267,950	289,837
Insurance claims and premiums	394,046	359,423
Professional services	3,561,356	4,251,405
General and administrative	482,003	683,702
Depreciation and amortization	3,518,687	3,434,329
Total operating expenses	17,780,532	18,409,610
Operating income	26,380,713	39,006,626
Nonoperating revenues (expenses):		
Investment earnings	8,558,805	7,409,918
Interest expense	(4,599,387)	(4,903,012)
Other	247,850	1,195,361
Total nonoperating revenues (expenses)	4,207,268	3,702,267
Income before transfers	30,587,981	42,708,893
Transfers to other OCTA funds	(15,174,093)	(659,243)
Changes in net position	15,413,888	42,049,650
Total net position—beginning	248,906,949	206,857,299
Total net position—ending	\$ 264,320,837	\$ 248,906,949

The 91 EL's total operating revenues decreased by 23.1%, while total operating expenses decreased by 3.4%. Total traffic volume on the 91 EL during fiscal year 2019-20 was 14,990,602 trips reflecting a decrease of 14.6% in comparison to fiscal year 2018-19. The decrease in operating revenues is primarily due to COVID-19 pandemic and state orders to refrain from non-essential travel in fiscal year 2019-20.

Capital Assets

As of June 30, 2020, the 91 EL had \$122,669,328 net of accumulated depreciation and amortization, invested in a broad range of capital assets including: the toll facility franchise, construction in progress, improvements, communication equipment, computer hardware and software, transponders, and equipment, furniture and fixtures (Table 3). The total decrease in the 91 EL's capital assets for fiscal year 2019-20 was \$2,694,724, which was primarily due to the amortization of the toll facility franchise.

CAPITAL ASSETS, NET OF DEPRECIATION AND AMORTIZATION		TABLE 3	
	2020	2019	
Toll facility franchise	\$ 117,694,519	\$ 120,281,211	
Construction in progress	797,946	305,315	
Improvements	1,893,518	2,132,996	
Communication equipment	881,274	1,217,293	
Computer hardware and software	65,760	99,219	
Transponders	1,320,346	1,307,048	
Equipment, furniture, and fixtures	15,965	20,970	
Total capital assets, net	\$ 122,669,328	\$ 125,364,052	

The 91 EL has outstanding capital expense commitments, the most significant of which is \$7,047,364 for electronic toll and traffic management (ETTM) system. Major capital asset additions during fiscal year 2019-20 included \$325,411 and \$297,339 primarily due to the purchase of transponders and back office system, respectively. More detailed information about the 91 EL's capital assets is presented in note 4 to the financial statements.

Debt Administration

As of June 30, 2020, the 91 EL had \$91,685,000 in tax-exempt bonds outstanding compared to \$97,795,000 at June 30, 2019. The reduction is due to principal payments in fiscal year 2019-20 in the amount of \$6,110,000. Additional information on long-term debt can be found in note 5 to the financial statements.

Economic and Other Factors

The 91 EL makes up \$37,711,495 or 2.6% of OCTA's fiscal year 2020-21 adopted revenue budget. In fiscal year 2020-21, budgeted toll revenue is forecasted to decrease by 43% from the fiscal year 2019-20 budgeted value. This decrease is due to a forecasted decrease in trips due to the coronavirus (COVID-19) pandemic and California Governor Gavin Newsom's orders for residents to self-quarantine and refrain from non-essential travel. The budgeted average long term rate of growth for toll road revenue beyond fiscal year 2020-21 is 3.6%.

The majority of expenses related to the 91 EL within the fiscal year 2020-21 budget are on-going general costs related to day to day operations of the toll facility. Since the 91 EL is a fully electronic toll facility, motorists pay tolls through the convenient use of windshield mounted FasTrak® transponders that automatically deduct toll charges from a prepaid account. At the end of fiscal year 2019-20, there were 149,803 active customer accounts, with 322,319 transponders assigned to those accounts, which represents an increase of 1,749 and 96,698 respectively from fiscal year 2018-19.

OCTA, in concert with Caltrans and RCTC, issued an annual SR-91 Implementation Plan to establish a program of projects eligible for funding by potential excess 91 EL toll revenue and other funds. The projects are presented in the following groups: Orange County Projects, Riverside County Projects and Bi-County Projects. The Orange County Projects have a total cost of approximately \$600 million. The projects include improvements to the SR-91 between SR-57 and SR-55, Anaheim Canyon Metrolink station improvements, Placentia Metrolink rail station, and Fairmont Boulevard improvements. The Riverside County projects have a total cost of approximately \$387 million. The improvements include I-15/91 Express Lanes Connection, the SR-71/SR-91 interchange, and the SR-91 improvements east of Interstate 15. The Bi-County projects benefit both Orange and Riverside Counties, with total projects exceeding \$300 million.

Contacting 91 EL's Management

This financial report is designed to provide a general overview of the 91 EL's finances for all those with an interest in the government's finances and to demonstrate the 91 EL's accountability for the money it receives. Questions concerning any of the information provided in this report or requests for additional information should be addressed to the Finance and Administration Division at the Orange County Transportation Authority, 550 South Main Street, P.O. Box 14184, Orange, California 92863-1584.

91 EXPRESS LANES FUND An Enterprise Fund of the Orange County Transportation Authority **STATEMENT OF NET POSITION** June 30, 2020

Assets

Current Assets:	
Cash and investments	\$ 205,919,911
Receivables:	φ 200,010,011
Interest	855.484
Violations, net	2,535,899
Other, net	1,208,766
Due from other governments	501,877
Other assets	354,612
Total current assets	211,376,549
Noncurrent Assets:	
Restricted cash and investments:	
Cash equivalents	25,245,504
Receivable violations, net	11,411,077
Capital assets, net:	
Nondepreciable	797,946
Depreciable and amortizable	
Total noncurrent assets	159,325,909
Total Assets	370,702,458
Deferred Outflows of Resources	
Deferred charge on refunding	7,002,500
Total Deferred Outflows of Resources	7,002,500
Liabilities	
Current Liabilities:	
Accounts payable	7,276,847
Accrued interest payable	1,700,841
Due to other funds	228,689
Due to other governments	39,732
Unearned revenue	5,686,139
Other liabilities	32,364
Bonds payable - due within one year	6,420,000
Total current liabilities	21,384,612
Noncurrent Liabilities:	
Bonds payable - due in more than one year	91,999,509
Total noncurrent liabilities	91,999,509
Total Liabilities	113,384,121
Net Position	
Net investment in capital assets	42,050,844
Restricted for:	12,000,011
Debt service	681,729
Capital	10,588,920
Operating reserves	3,176,330
Unrestricted	207,823,014
Total Net Position	\$ 264,320,837
Con accompanying actor to the financial statements	÷ == 1,0=0,000

See accompanying notes to the financial statements.

91 EXPRESS LANES FUND An Enterprise Fund of the Orange County Transportation Authority STATEMENT OF REVENUES, EXPENSES AND CHANGES IN NET POSITION

For the Year Ended June 30, 2020

Operating revenues:	
Tolls, fees, and fines	\$ 44,161,245
Operating expenses:	
Management and operational services	6,559,905
Administrative overhead	2,996,585
Other operating expenses	267,950
Insurance claims and premiums	394,046
Professional services	3,561,356
General and administrative	482,003
Depreciation and amortization	3,518,687
Total operating expenses	17,780,532
Operating income	26,380,713
Nonoperating revenues (expenses):	
Investment earnings	8,558,805
Interest expense	(4,599,387)
Other	247,850
Total nonoperating revenues (expenses)	4,207,268
Income before transfers	30,587,981
Transfers to other OCTA funds	(15,174,093)
Change in net position	15,413,888
Total net position - beginning	248,906,949
Total net position - ending	\$ 264,320,837

See accompanying notes to the financial statements.

91 EXPRESS LANES FUND An Enterprise Fund of the Orange County Transportation Authority **STATEMENT OF CASH FLOWS** For the Year Ended June 30, 2020

Total cash and cash equivalents	\$	231,165,415
Restricted cash and investments		25,245,504
Cash and investments	\$	205,919,911
Reconciliation of cash and cash equivalents to statement of net position:		
Cash and cash equivalents at end of year	\$	231,165,415
Cash and cash equivalents at beginning of year		216,752,530
Net increase in cash and cash equivalents		14,412,885
Net cash provided by investing activities		8,442,855
Interest received		8,442,855
Cash flows from investing activities:		
Net cash used for capital and related financing activities		(11,622,288)
Acquisition and construction of capital assets		(823,963)
Interest paid on long-term debt		(4,688,325)
Principal payment on long-term debt		(6,110,000)
Cash flows from capital and related financing activities:		
Net cash used for noncapital financing activities		(15,279,890)
Transfers to OCTA funds		(15,148,316)
Reimbursement to other governments		(131,574)
Cash flows from noncapital financing activities:		
Net cash provided by operating activities		32,872,208
Other revenue received		247,851
Payments for OCTA interfund services used		(2,996,585)
Payments to suppliers	·	(13,306,965)
Receipts from customers and users	\$	48,927,907
Cash flows from operating activities:		

91 EXPRESS LANES FUND An Enterprise Fund of the Orange County Transportation Authority **STATEMENT OF CASH FLOWS (CONT.)** For the Year Ended June 30, 2020

Reconciliation of operating income to net cash provided by operating activities:

Operating income	\$ 26,380,713
Adjustments to reconcile operating income to net cash	
provided by operating activities:	
Depreciation expense	931,995
Amortization of toll road franchise agreement	2,586,692
Other	247,851
Change in assets and liabilities:	
Violations receivables, net	5,365,670
Other receivables, net	157,147
Other assets	(499,395)
Amortization of prepaid expense	37,726
Amortization of prepaid insurance	394,046
Accounts payable	(1,040,074)
Due to other governments	(934,008)
Unearned revenue	(477,485)
Other liabilities	(278,670)
Total adjustments	6,491,495
t cash provided by operating activities	\$ 32,872,208
ncash capital, financing and investing activities:	
Amortization of bond premium	\$ (643,937)
Amortization of bond deferred charges	\$ 669,561
Change in fair value of investments	\$ 169,108
a accompanying pates to the financial statements	

See accompanying notes to the financial statements.

See accompanying notes to the financial statements.

1. Reporting Entity

On January 3, 2003, the Orange County Transportation Authority (OCTA) purchased from the California Private Transportation Company (CPTC) its interest in a Franchise Agreement for the 91 Express Lanes. See note 4 for further information on this transaction.

These financial statements include only the activities of the 91 Express Lanes Fund, an enterprise fund of OCTA. These financial statements are not intended to present the activities of OCTA.

2. Summary of Significant Accounting Policies

The accounting policies of the 91 Express Lanes Fund are in conformity with generally accepted accounting principles (GAAP) applicable to governmental units. The Governmental Accounting Standards Board (GASB) is the accepted standard-setting body for establishing accounting and financial reporting principles.

Basis of Accounting

The financial statements of the 91 Express Lanes Fund are reported using the economic resources measurement focus and the accrual basis of accounting. Revenues, consisting substantially of tolls and fees, are recorded when earned, and expenses are recorded when a liability is incurred, regardless of the timing of related cash flows. Toll amounts are collected from customers on a prepaid basis, and unearned tolls are reported as unearned revenue. Toll revenue is recognized when the customers utilize the toll road facility.

Enterprise funds distinguish operating revenues and expenses from nonoperating items. Operating revenues and expenses generally result from providing services in connection with an enterprise fund's principal ongoing operations. The principal operating revenues of the 91 Express Lanes Fund are charges to customers for use of the toll facility and are presented net of discounts and allowances. Operating expenses for the 91 Express Lanes Fund are charges to customers. All revenues and expenses not meeting this definition are reported as nonoperating revenues and expenses.

When both restricted and unrestricted resources are available for use, it is the 91 Express Lanes Fund's policy to use restricted resources first and then unrestricted resources as they are needed.

Cash and Investments

The 91 Express Lanes Fund participates in OCTA's Commingled Investment Pool. OCTA maintains cash and investments in accordance with an Investment Policy (Policy) adopted initially by OCTA's Board of Directors (Board) on May 8, 1995, and most recently amended on June 10, 2020. The Policy complies with, or is more restrictive than, the California Government Code (Code). At June 30, 2020 the investment portfolios were maintained at U.S. Bank, N.A. as custodial bank. OCTA's Commingled Investment Pool is managed by four private sector investment managers. Separate investment manager accounts are maintained for the proceeds of bond issues, with the earnings for each bond issue accounted for separately. Cash from other OCTA revenue sources is commingled for investment purposes in the OCTA Commingled Investment Pool, with investment earnings allocated to the different accounts based on average daily account balances.

OCTA holds investments that are measured at fair value on a recurring basis. OCTA categorizes the fair value measurements of its investments based on the hierarchy established by GAAP. The fair value hierarchy, which has three levels, is based on the valuation inputs used to measure an asset's fair value: Level 1 inputs are quoted prices in active markets for identical assets; Level 2 inputs are inputs-other than quoted prices included in Level 1-that are observable including quoted prices for similar assets in active markets and quoted prices for identical or similar assets in markets that are not active; Level 3 inputs are unobservable inputs. Refer to the OCTA Comprehensive Annual Financial Report (CAFR) for details on valuation techniques and fair value hierarchy.

Investments in U.S. government and U.S. agency securities, medium-term notes, repurchase agreements, variable and floating rate securities, mortgage and asset-backed securities and corporate notes are carried at fair value based on quoted prices of similar assets, except for money market investments and participating interest-earning investment contracts with a remaining maturity of one year or less at purchase date, which are carried at amortized cost which approximates fair value.

The Policy requires that assets in the portfolio consist of the following investments, with maximum permissible concentrations based on book value, and may be more restrictive than applicable state statutes for the following investment types: OCTA notes and bonds, U.S. treasuries, federal instrumentality securities, federal agencies, municipal debt, banker's acceptance, commercial paper, negotiable certificates of deposit, repurchase agreements, medium-term notes, money market funds and mutual funds, mortgage or asset-backed securities, supranationals, investment pools, variable and floating rate securities, bank deposits and derivatives. Investment agreements are also allowed for bond issues.

All investments are subject to a maximum maturity of five years, unless specific direction to exceed the limit is given by the Board and as permitted by the Code. OCTA policy is to invest only in high quality instruments as permitted by the Code, subject to the limitations of the Policy.

Cash and Cash Equivalents

For the purpose of the statement of cash flows, OCTA considers all short-term investments with an initial maturity of three months or less to be cash equivalents. All deposits, commercial paper, money market funds, certificates of deposit, and the 91 Express Lanes Fund's share of the OCTA Commingled Investment Pool represent cash and cash equivalents for cash flow purposes.

Restricted Cash and Investments

Investments set aside in the Senior Lien Reserve Fund, Major Maintenance Reserve Fund, and Operating Reserve Fund are pursuant to the terms of the 2013 Indenture for the \$124,415,000 Toll Road Revenue Refunding Bonds and their use is limited by applicable debt covenants.

Permitted investments per the debt covenants include: government obligations, State of California and local agency obligations, banker's acceptances, commercial paper, negotiable certificates of deposit, repurchase agreements, money market funds, other mutual funds, investment agreements, and variable and floating rate securities.

Receivables

Violations receivables include an estimate for outstanding unpaid violations that the 91 Express Lanes Fund anticipates to collect. For violations less than or equal to 90 days old, the receivable is based on a 12-month average of violations collected, and is recorded net of an allowance for uncollectible accounts of \$710,190 at June 30, 2020. For unpaid violations in excess of 90 days, the receivable is estimated using a three-year average of violations collected and is recorded net of uncollectible accounts as the majority is not considered probable of collection.

Other receivables include amounts due from other California toll road agencies related to their customers' use of the 91 Express Lanes, as well as amounts owed from customers, net of an allowance for uncollectible accounts of \$470,841 at June 30, 2020.

An estimated \$11,411,077 of violation and customer receivables are not expected to be collected within one year. The 91 Express Lanes utilizes an outside collection agency to assist in the recovery of unpaid customer balances and violations exceeding 90 days.

Due from Other Governments

Due from other governments include receivables due from other government agencies.

Other Assets

Other assets include prepaid expenses and refundable deposits.

Capital Assets

Capital assets include toll facility franchise, construction in progress, improvements, equipment, computer hardware, software, furniture and fixtures, and transponders. Capital assets are defined by the 91 Express Lanes Fund as assets with an initial, individual cost of more than \$5,000 and a useful life in excess of one year. It is also the 91 Express Lanes Fund's policy to capitalize non-sticker transponder purchases, as they are considered a significant class of assets even though individually under \$5,000. Such assets are recorded at historical cost. The costs of normal maintenance and repairs that do not add value to the asset or materially extend asset lives are not capitalized.

Capital assets are depreciated using the straight-line method over the following estimated useful lives:

Capital Asset Type	Useful Life
Improvements	10-30 years
Equipment, furniture and fixtures	3-10 years
Computer hardware and software	3-5 years
Transponders	5-7 years

OCTA purchased the interest in the Franchise Agreement for the toll facility from CPTC on January 3, 2003. The toll facility franchise is amortized over the remaining life of the Franchise Agreement through December 2065.

Deferred Outflows

In addition to assets, the statement of net position will sometimes report a separate section for deferred outflows of resources. This separate financial statement element, deferred outflows of resources, represents a consumption of net position that applies to a future period and so will not be recognized as an outflow of resources (expense) until then. As of June 30, 2020, the 91 Express Lanes Fund only has one item that qualifies for reporting in this category. It is the deferred charge on refunding reported in the statement of net position. A deferred charge on refunding results from the difference in the carrying value of refunded debt and its reacquisition price. This amount is deferred and amortized over the shorter of the life of the refunded or refunding debt.

Due to Other Governments

Due to other governments include payables due to other government agencies.

Risk Management

The 91 Express Lanes Fund purchases commercial property insurance including business interruption, earthquake and flood coverage related to the toll facility. Additionally, the 91 Express Lanes Fund participates in OCTA's self-insurance general liability program. Liability claims are resolved by OCTA and are an expense of the 91 Express Lanes Fund.

Net Position

Net position represents the difference between assets plus deferred outflows of resources and liabilities plus deferred inflows of resources and is classified into three categories:

- Net investment in capital assets Reflects net position of the 91 Express Lanes Fund invested in capital assets and the intangible asset net of related debt. This net position is not accessible for other purposes.
- Restricted net position Represents net position not accessible for general use, with the use subject to restrictions enforceable by third parties. The net position has been restricted by the 2013 Toll Road Revenue Refunding Bonds Master Indenture of Trust for debt service, capital, and operating expenses.
- Unrestricted net position Represents net position available for general use.

Use of Estimates

The preparation of the financial statements in conformity with accounting principles generally accepted in the United States requires management to make estimates and assumptions that affect certain reported amounts and disclosures during the reporting period. As such, actual results could differ from those estimates.

Recent Event

In December 2019, a novel strain of coronavirus has spread around the world resulting in business and social disruption. The coronavirus was declared a Public Health Emergency of International Concern by the World Health Organization on January 30, 2020. In March 2020, the State of California issued a statewide shelter-in-place order that continue to have significant impact on the operations and business results of OCTA. OCTA cannot predict the extent and duration of the impact on its activities, including fluctuations in toll trip activity of the 91 Express Lanes fund. The extent to which the coronavirus may impact the 91 Express Lanes Fund will depend on future developments, which are highly uncertain and cannot be predicted, including new information which may emerge concerning the severity of the coronavirus and the actions required to contain the coronavirus. Management has not included any contingencies in the financial statements specific to this recent event.

New Effective Accounting Pronouncements

In fiscal year 2019-20, OCTA implemented the following GASB Statement for the 91 Express Lanes Fund:

GASB Statement No. 95

In May 2020, GASB issued Statement No. 95, *Postponement of the Effective Dates of Certain Authoritative Guidance.* The primary objective of this Statement is to provide temporary relief to governments and other stakeholders in light of the COVID-19 pandemic. That objective is accomplished by postponing the effective dates of certain provisions in Statements and Implementation Guides that first became effective or are scheduled to become effective for periods beginning after June 15, 2018, and later. This Statement is effective for OCTA's fiscal year ending June 30, 2020. The implementation of this Statement did not have a material effect on the financial statements of the 91 Express Lanes fund.

3. Cash and Investments

Cash and investments are comprised of the following at June 30, 2020:

Cash:		
Petty cash	\$	550
Deposits		2,233,860
Total cash		2,234,410
Investments:		
With OCTA Commingled Investment Pool		203,883,390
With trustee		25,047,615
Total investments	2	28,931,005
Total cash and investments	\$	231,165,415

Total deposits and investments are reported in the financial statements as:

Restricted cash and investments:	
Cash equivalents	25,245,504
Total cash and investments	\$ 231,165,415

As of June 30, 2020, the 91 Express Lanes Fund had the following investments:

Investment	Fair Value	Yield	Interest Rate Range	Maturity Range	Wt. Avg Maturity (Years)
OCTA Commingled	\$ 203,883,390	Refer to		nformation related to	
Investment Pool				Commingled Investm	ent Pool.*
Held by trustee:					
Money Market Funds*	1,351	0.010%	0.010%	7/1/20	1 Day
Commercial Paper*	25,046,264	1.053%-1.651%	0.000%-0.570%	7/14/20-9/14/20	0.116
Total investments	\$ 228,931,005				
Portfolio Weighted Average					1.99
i ultiullo weighteu Avelage					1.99

*Money market funds and commercial paper are measured at amortized cost which approximates fair value.

91 EXPRESS LANES FUND An Enterprise Fund of the Orange County Transportation Authority NOTES TO THE FINANCIAL STATEMENTS For the Fiscal Year Ended June 30, 2020

As of June 30, 2020, the 91 Express Lanes Fund had \$203,883,390 invested in the OCTA's Commingled Investment Pool (CIP). OCTA's CIP investments are carried at fair value except for money market investments and participating interest-earning investment contracts with a remaining maturity of one year or less at purchase date carried at amortized cost which approximates fair value.

Deposits and withdrawals in the OCTA's CIP are made on the basis of \$1.00 (cost basis) and not fair value. Accordingly, the 91 Express Lanes Fund's investment in the OCTA's CIP at June 30, 2020 is uncategorized, not defined as a Level 1, Level 2, or Level 3 input.

Refer to the OCTA CAFR for fiscal year 2019-20 for details on valuation techniques, fair value hierarchy, interest rate risk, variable rate notes and custodial credit risk related to the OCTA's CIP underlying investments.

Credit Risk

The Policy sets minimum acceptable credit ratings for investments from any of the three nationally recognized rating services: Standard & Poor's Corporation (S&P), Moody's Investors Service (Moody's), and Fitch Ratings (Fitch). For an issuer of short-term debt, the rating must be no less than A-1 (S&P), P-1 (Moody's), or F1 (Fitch), while an issuer of long-term debt must be rated no less than an "A" by two of the three rating services. OCTA's CIP is not rated.

The following is a summary of the credit quality distribution and concentration of credit risk by investment type as a percentage of fair value of the 91 Express Lanes Fund's portfolio at June 30, 2020. (NR means Not Rated):

Investments	S&P	Moody's	% of 91 Express Lanes Portfolio
OCTA Commingled Investment Pool	NR	NR	89.058%
Held by trustee:			
Money Market Funds	AAAm	Aaa	0.001%
Commercial Paper			
MUFG	A-1	P-1	5.015%
BARC	A-1	P-1	5.926%
Total			100.00%

Concentration of Credit Risk

At June 30, 2020, OCTA did not exceed the Policy maximum concentrations as stated below:

Issuer/Counter-Party Diversification Guidelines for All Securities Except U.S. Treasuries and U.S. Government Agency Securities

 Any one corporation, bank, local agency, special purpose vehicle or other corporate issuer name for one or more series of securities shall not exceed 5% of the portfolio.

Issuer/Counter-Party Diversification Guidelines for OCTA's Debt

OCTA can purchase all or a portion of the Orange County Transportation Authority's debt, including notes and bonds
payable solely out of the revenues from a revenue-producing property owned, controlled or operated by OCTA or by
a department, board, agency or authority of OCTA which may bear interest at a fixed or floating rate, providing the
purchase does not exceed 25% of the Maximum Portfolio and when authorized by the Internal Revenue Service.

The following is a summary of the concentration of credit risk by issuer as a percentage of the fair value of the 91 Express Lanes Fund's portfolio at June 30, 2020:

lssuer	Amount	% of 91 Express Lanes Portfolio
MUFG (Commercial Paper)	\$ 11,479,981	5.015%
BARC (Commercial Paper)	\$ 13,566,283	5.926%

4. Capital Assets

Capital asset activity for the 91 Express Lanes Fund for the year ended June 30, 2020 is as follows:

	Beginning Balance	Increases	Decreases	Ending Balance
Capital assets, not being depreciated:				
Construction in progress	\$ 305,315	\$ 492,631	\$-	\$ 797,946
Capital assets, being depreciated:				
Improvements	4,037,020	-	-	4,037,020
Communications equipment	5,074,955	-	-	5,074,955
Computer hardware and software	2,777,972	5,921	-	2,783,893
Transponders	4,683,297	325,411	(124,855)	4,883,853
Equipment, furniture and fixtures	106,802	-	-	106,802
Toll Facility Franchise	205,263,668	-	-	205,263,668
Total capital assets, being depreciated and amortized	221,943,714	331,332	(124,855)	222,150,191
Less accumulated depreciation and amortization for:				
Improvements	(1,904,024)	(239,478)	-	(2,143,502)
Communications equipment	(3,857,662)	(336,019)	-	(4,193,681)
Computer hardware and software	(2,678,753)	(39,380)	-	(2,718,133)
Transponders	(3,376,249)	(312,113)	124,855	(3,563,507)
Equipment, furniture and fixtures	(85,832)	(5,005)	-	(90,837)
Toll Facility Franchise	(84,982,457)	(2,586,692)	-	(87,569,149)
Total accumulated depreciation and amortization	(96,884,977)	(3,518,687)	124,855	(100,278,809)
Total capital assets, being depreciated and amortized, net	125,058,737	(3,187,355)	-	121,871,382
Total capital assets, net	\$ 125,364,052	\$ (2,694,724)	\$-	\$ 122,669,328

On January 3, 2003, OCTA purchased from the California Private Transportation Company (CPTC) its interest in a Franchise Agreement for a toll facility on a 10-mile segment of the Riverside Freeway/State Route (SR) 91 between the Orange/Riverside County line and the Costa Mesa Freeway/SR-55. The purchase was enabled by State Assembly Bill (AB) 1010 (Correa), passed by the California legislature and signed by the governor in September 2002. The legislation provided the authority for OCTA to collect tolls and pay related financing costs until 2030, and eliminated non-compete provisions in the Franchise Agreement for needed improvements on the SR-91. The Franchise Agreement with the State of California's Department of Transportation (Caltrans) had granted CPTC the right to develop and construct the toll facility and to operate it for 35 years under a lease arrangement. Caltrans retains legal title to the real property components of the toll facility.

In September 2008, the Governor of California approved Senate Bill (SB) 1316 (Correa) as an update to the provisions of AB 1010. SB 1316 authorized OCTA to assign its franchise rights, interests and obligations in the Riverside County portion to the Riverside County Transportation Commission (RCTC), thereby allowing RCTC to add two toll lanes and a regular lane in each direction on the SR-91 from the Orange County line to Interstate 15. In addition, the bill authorized the terms of the franchise to expire no later than December 31, 2065. SB 1316 also required OCTA and RCTC to enter into an agreement providing for the coordination of their respective tolling facilities if RCTC was to construct and operate the toll facilities on the Riverside County portion of the SR-91 franchise.

In December 2011, the Board approved the assignment of OCTA's franchise rights, interests and obligations in the Riverside County portion of the SR-91 franchise to RCTC. The Board also approved the extension of the expiration date to 2065 and a cooperative agreement between OCTA and RCTC that details the joint operation for the 91 Express Lanes extension.

5. Bonds Payable

Taxable Senior Secured Bonds

On January 3, 2003, as part of the purchase agreement, the 91 Express Lanes Fund assumed \$135,000,000 of taxable 7.63% Senior Secured Bonds. On November 12, 2003, the taxable bonds were refunded as noted below. As required by the tax-exempt bond indenture, OCTA paid a \$26,428,197 Yield Maintenance Premium in connection with the defeasance of the Senior Secured Bonds, which is amortized over the life of the Series 2003 tax-exempt bonds on the straight line basis.

Toll Road Revenue Refunding Bonds

On November 12, 2003, OCTA issued \$195,265,000 in Toll Road Revenue Refunding Bonds (91 Express Lanes) Series 2003-A, Series 2003-B-1 and Series 2003-B-2 to refund the \$135,000,000 taxable 7.63% Senior Secured Bonds and to reimburse OCTA for a portion of its payment of the costs of acquiring the Toll Road and certain other property and interests associated with the Toll Road. The \$95,265,000 Series 2003-A Bonds were issued as fixed rate bonds. The \$75,000,000 Series 2003-B-1 Bonds and the \$25,000,000 Series 2003-B-2 Bonds (collectively the "Series 2003-B Bonds") were issued as adjustable rate bonds.

91 EXPRESS LANES FUND An Enterprise Fund of the Orange County Transportation Authority NOTES TO THE FINANCIAL STATEMENTS For the Fiscal Year Ended June 30, 2020

On November 24, 2008, OCTA remarketed the \$100,000,000 Series 2003-B Bonds, which were purchased by the Orange County Investment Pool (OCIP). In connection with the mandatory tender of the Series 2003-B Bonds required by the Indenture, the interest rate was converted to a Long Term Interest Rate equal to the OCIP Rate. On December 20, 2010, OCTA entered into a new transaction with OCIP for the Series 2003-B Bonds at a 1.55% rate. The Series 2003-B Bonds had a mandatory tender date of August 15, 2013.

On July 30, 2013, OCTA issued \$124,415,000 in Senior Lien Toll Road Revenue Refunding Bonds (91 Express Lanes) Series 2013 to refund the outstanding Toll Road Revenue Refunding Bonds (91 Express Lanes) Series 2003-B-1 and Series 2003-B-2. OCTA refunded the outstanding Series 2003-A Bonds to reduce its total debt service payments over the life of the bonds and refunded the Series 2003-B-1 and Series 2003-B-2 Bonds to address the mandatory tender date of August 15, 2013 for the existing private placement with the OCIP. The refunding resulted in a difference between the reacquisition price and the net carrying amount of the old debt of \$4,366,861. The transaction resulted in a reduction of debt service payments of \$26,916,929 over 18 fiscal years and an economic gain (difference between the present values of the debt service payments of the original 2003 and 2013 debt) of \$19,271,945. The Series 2013 Bonds were issued as fixed rate bonds. The transaction closed on August 8, 2013.

The OCTA's outstanding debt obligations related to Toll Road Revenue Refunding Bonds contain a provision that in an event of default, bondholders have the right to sue in order to force OCTA to cure the event of default, which may result in finance related consequences.

A summary of the terms of the Toll Road Revenue Refunding Bonds is as follows:

Issuance date	07/30/2013
Closing date	08/08/2013
Original issue amount	\$ 124,415,000
Cash reserve requirements	\$ 22,168,500*
Cash reserve balance	\$ 25,245,504
Interest rate	2%-5%
Maturity	December 2030
Principal payment date	August 15
Balance as of 06/30/20	\$ 91,685,000
Unamortized premium	\$ 6,734,509
Deferred amount on refunding	\$ (7,002,500)

The Toll Road Revenue Refunding Bonds have ratings of "A1" by Moody's, "A+" from Fitch, and "AA-" by Standard & Poor's.

*Pursuant to the 2013 Toll Road Revenue Refunding Bonds Master Indenture of Trust, three reserve funds are maintained with required balances as follows: Senior Lien Reserve Fund \$9,168,500; Major Maintenance Reserve Fund \$10,000,000; and Operating Reserve Fund \$3,000,000. At June 30, 2020, all reserve requirements have been satisfied.

Annual debt service requirements on the tax-exempt bonds to maturity are as follows:

Year ending June 30,	Principal	Interest	Total
2021	\$ 6,420,000	\$ 4,375,075	\$ 10,795,075
2022	6,750,000	4,045,825	10,795,825
2023	7,095,000	3,699,700	10,794,700
2024	7,460,000	3,335,825	10,795,825
2025	7,845,000	2,953,200	10,798,200
2026-2030	45,645,000	8,338,500	53,983,500
2031	10,470,000	327,188	10,797,188
Total	\$ 91,685,000	\$ 27,075,313	\$ 118,760,313

Changes in Long-Term Obligations

Long-term liabilities activity for the year ended June 30, 2020, was as follows:

	Beginning Balance	Additions	Reductions	Ending Balance	Due within One Year
Tax-exempt bonds	\$ 97,795,000	\$-	\$ (6,110,000)	\$ 91,685,000	\$ 6,420,000
Unamortized premium	7,378,446	-	(643,937)	6,734,509	-
Total long-term debt	\$ 105,173,446	\$-	\$ (6,753,937)	\$ 98,419,509	\$ 6,420,000

Pledged Revenue

The 91 Express Lanes debt issuance outstanding is repaid and secured by the pledging of certain revenues, as defined in the debt agreement. The amount and term of the remainder of this commitment is indicated in the debt service to maturity table. The purpose for which the proceeds of the debt issuance were utilized is disclosed in the debt description. Pursuant to the 2013 Toll Road Revenue Refunding Bonds Master Indenture of Trust, the 91 Express Lanes Fund will covenant to fix and prescribe toll rates for each type of vehicle and each time of day sufficient to produce adjusted net toll revenues for each fiscal year at least equal to 1.3 times annual debt service on Senior Lien Bonds and Parity Obligations and at least equal to 1.0 times annual debt service on all bonds. Adjusted net toll revenues includes tolls and investment earnings on specified reserve accounts minus operating expenses, excluding interest expense, depreciation, and amortization of the toll facility franchise.

Pledged revenue for the year ended June 30, 2020, was as follows:

Pledged Revenue	Annual Amount of Net Pledged	Annual Debt Service	Pledged Revenue	Required Debt
	Revenue	Payments	Coverage	Coverage
91 Express Lanes Net Toll Road Revenue	\$ 37,268,407	\$ 10,798,325	3.45	1.30

6. Commitments and Contingencies

Operator Agreement

In connection with the purchase of the toll facility interest, OCTA entered into an operating agreement with Cofiroute Global Mobility, subsequently Cofiroute USA, LLC (Cofiroute), to provide operating services in the annual amount of \$4,994,000 plus inflation for three initial years with two one-year extension options, subject to Board of Directors approval. The agreement was in effect from January 3, 2003 through January 2, 2006. On January 6, 2006, OCTA entered into a second operating agreement with Cofiroute, effective January 3, 2006 through January 2, 2011. The annual amount of the base contract is \$5,448,768 plus inflation adjustments after the first year. The agreement carried two two-year extension options through January 2, 2015. On June 27, 2011, the OCTA Board of Directors approved a subsequent amendment to the operating agreement with Cofiroute, which authorized the addition of two five-year extension options beginning July 1, 2011 through June 30, 2016 for the first extension term and beginning July 1, 2016 through June 30, 2021 as the second extension term. The second extension term was approved on May 9, 2016. Cofiroute is responsible for the day-to-day operations of the toll facility.

On May 24, 2013 OCTA completed a three-party agreement expiring on June 30, 2021, with Riverside County Transportation Commission (RCTC) and Cofiroute for operations of the 91 Express Lanes. In fiscal year 2018-19, OCTA and RCTC began procurement for a new operating agreement for both segments of the 91 Express Lanes. The OCTA Board of Directors and RCTC Commission subsequently approved the re-selection of Cofiroute as the operator in fiscal year 2019-20, the new operating agreement will commence in July 2021. This will help ensure streamlined consistent inter-county travel for motorists on the original 10-mile span of the 91 Express Lanes and the eight miles extension into Riverside County.

Purchase Commitments

The 91 Express Lanes has various outstanding contracts. Total purchase commitments at June 30, 2020 were \$93,034,286, the most significant are with Cofiroute and RCTC for the operations of the 91 Express Lanes, Kapsch TrafficCom for toll lanes integrator services and California Highway Patrol (CHP) for patrol services.

Lease Commitments

The 91 Express Lanes Fund is committed under two non-cancelable leases for office space. These leases are considered for accounting purposes to be operating leases. Lease expenses for the year ended June 30, 2020 were \$383,681.

Future minimum payments for these leases approximate the following:

For the year ending June 30,

Total	\$ 4,503,979
2031	75,740
2026-2030	2,338,030
2025	442,105
2024	429,535
2023	417,750
2022	405,986
2021	\$ 394,833

On April 13, 2015, the Board approved a 15-year lease extension for the 91 Express Lanes Anaheim office. On May 23, 2018, the Board approved the relocation of the 91 Express Lanes Customer Service Center in Corona and a ten-year lease agreement with RCTC for the facility. Both leases are shared equally with RCTC per agreement between OCTA and RCTC, entered into in December 2011.

Litigation

In April 2020, the OCTA Board approved a settlement for \$1 million in cash and forgiveness of \$40 million in toll violations and penalties for the In Re Toll Roads Litigation (Plaintiffs) case. The case initially focused on two basic sets of claims. The first related to due process and negligence claims alleging that the procedures used to assess and collect toll violation penalties when drivers use toll roads without paying the required toll are inadequate. The second original claim is that the penalties assessed against toll violators on the 91 Express Lanes is excessive. Over time, the Plaintiffs alleged that OCTA routinely sells and/or provides personally identifiable information of drivers to a host of other entities as part of the operation of the 91 Express Lanes. The parties are in the process of finalizing settlement agreements and preparing the paperwork necessary to: 1) obtain court approval of the settlement; and 2) give notice of the settlement to the class members. Management recorded a liability of \$1,000,000 for the cash settlement and wrote off approximately \$3,600,000 of violations receivables for the forgiveness of toll violations and penalties.

7. Effect of New Pronouncements:

GASB Statement No. 84

In January 2017, GASB issued Statement No. 84, *Fiduciary Activities*. The objective of this Statement is to improve guidance regarding the identification of fiduciary activities for accounting and financial reporting purposes and how those activities should be reported. This Statement establishes criteria for identifying fiduciary activities of all state and local governments. An activity meeting the criteria should be reported in a fiduciary fund in the basic financial statements. This Statement describes four fiduciary funds that should be reported, if applicable: (1) pension (and other employee benefit) trust funds, (2) investment trust funds, (3) private-purpose trust funds, and (4) custodial funds. This Statement also provides for recognition of a liability to the beneficiaries in a fiduciary fund when an event has occurred that compels the government to disburse fiduciary resources. This Statement was effective for OCTA's fiscal year ending June 30, 2020, but was postponed by one year per GASB Statement No. 95, *Postponement of the Effective Dates of Certain Authoritative Guidance*. OCTA has not determined the effect of this Statement.

GASB Statement No. 87

In June 2017, GASB issued Statement No. 87, *Leases.* The objective of this Statement is to better meet the information needs of financial statement users by improving accounting and financial reporting for leases by governments. This Statement increases the usefulness of governments' financial statements by requiring recognition of certain lease assets and liabilities for leases that previously were classified as operating leases and recognized as inflows of resources or outflows of resources based on the payment provisions of the contract. It establishes a single model for lease accounting based on the foundational principle that leases are financings of the right to use an underlying asset. Under this Statement, a lesse is required to recognize a lease liability and an intangible right-to-use lease asset, and a lessor is required to recognize a lease receivable and a deferred inflow of resources, thereby enhancing the relevance and consistency of information about governments' leasing activities. This Statement was effective for OCTA's fiscal year ending June 30, 2021, but was postponed by 18 months per GASB Statement No. 95, *Postponement of the Effective Dates of Certain Authoritative Guidance*. OCTA has not determined the effect of this Statement.

91 EXPRESS LANES FUND An Enterprise Fund of the Orange County Transportation Authority **NOTES TO THE FINANCIAL STATEMENTS** For the Fiscal Year Ended June 30, 2020

GASB Statement No. 90

In August 2018, GASB issued Statement No. 90, *Majority Equity Interests – an amendment of GASB Statements No. 14 and No. 61*. The primary objectives of this Statement are to improve the consistency and comparability of reporting a government's majority equity interest in a legally separate organization and to improve the relevance of financial statement information for certain component units. This Statement was effective for OCTA's fiscal year ending June 30, 2020, but was postponed by one year per GASB Statement No. 95, *Postponement of the Effective Dates of Certain Authoritative Guidance.* OCTA has not determined the effect of this Statement.

GASB Statement No. 91

In May 2019, GASB issued Statement No. 91, *Conduit Debt Obligations*. The primary objectives of this Statement are to provide a single method of reporting conduit debt obligations by issuers and eliminate diversity in practice associated with (1) commitments extended by issuers, (2) arrangements associated with conduit debt obligations, and (3) related note disclosures. This Statement achieves those objectives by clarifying the existing definition of a conduit debt obligation; establishing that a conduit debt obligation is not a liability of the issuer; establishing standards for accounting and financial reporting of additional commitments and voluntary commitments extended by issuers and arrangements associated with conduit debt obligations; and improving required note disclosures. This Statement was effective for OCTA's fiscal year ending June 30, 2022, but was postponed by one year per GASB Statement No. 95, *Postponement of the Effective Dates of Certain Authoritative Guidance*. OCTA has not determined the effect of this Statement.

GASB Statement No. 92

In January 2020, GASB issued Statement No. 92, *Omnibus 2020*. The primary objectives of this Statement are to enhance comparability in accounting and financial reporting and to improve the consistency of authoritative literature by addressing practice issues that have been identified during implementation and application of certain GASB Statements. Paragraphs 4, 5, 11 and 13 of this Statement are effective immediately. The remaining paragraphs of this Statement were effective for OCTA's fiscal year ending June 30, 2021, but were postponed by one year per GASB Statement No. 95, *Postponement of the Effective Dates of Certain Authoritative Guidance*. The implementation of paragraphs 4, 5, 11 and 13 of this Statement did not have a material effect on the financial statements. OCTA has not determined the effect of the remaining paragraphs of this Statement.

GASB Statement No. 93

In March 2020, GASB issued Statement No. 93, *Replacement of Interbank Offered Rates*. The objective of this Statement is to address those and other accounting and financial reporting implications that result from the replacement of an IBOR. This Statement achieves that objective by: (1) providing exceptions for certain hedging derivative instruments to the hedge accounting termination provisions when an IBOR is replaced as the reference rate of the hedging derivative instrument's variable payment, (2) clarifying the hedge accounting termination provisions when a hedged item is amended to replace the reference rate, (3) clarifying that the uncertainty related to the continued availability of IBORs does not, by itself, affect the assessment of whether the occurrence of a hedged expected transaction is probable, (4) removing LIBOR as an appropriate benchmark interest rate for the qualitative evaluation of the effectiveness of

an interest rate swap, (5) identifying a Secured Overnight Financing Rate and the Effective Federal Funds Rate as appropriate benchmark interest rates for the qualitative evaluation of the effectiveness of an interest rate swap, (6) clarifying the definition of reference rate, as it is used in Statement 53, as amended, (7) providing an exception to the lease modifications guidance in Statement 87, as amended, for certain lease contracts that are amended solely to replace an IBOR as the rate upon which variable payments depend. The requirements of this Statement, except for paragraph 11b, are effective for OCTA's fiscal year ending June 30, 2021. The requirement in paragraph 11b is effective for OCTA's fiscal year ending June 30, 2022. GASB Statement No. 95, *Postponement of the Effective Dates of Certain Authoritative Guidance*, postponed the effective date of paragraphs 13 and 14 of this Statement by one year. OCTA has not determined the effect of this Statement.

GASB Statement No. 94

In March 2020, GASB issued Statement No. 94, *Public-Private and Public-Public Partnerships and Availability Payment Arrangements.* The primary objective of this Statement is to improve financial reporting by addressing issues related to public-private and public-public partnership arrangements. This Statement is effective for OCTA's fiscal year ending June 30, 2023. OCTA has not determined the effect of this Statement.

GASB Statement No. 96

In May 2020, GASB issued Statement No. 96, *Subscription-Based Information Technology Arrangements*. This Statement provides guidance on the accounting and financial reporting for subscription-based information technology arrangements for government end users (governments). This Statement is effective for OCTA's fiscal year ending June 30, 2023. OCTA has not determined the effect of this Statement.

GASB Statement No. 97

In June 2020, GASB issued Statement No. 97, *Certain Component Unit Criteria, and Accounting and Financial Reporting for Internal Revenue Code Section 457 Deferred Compensation Plans.* The primary objectives of this Statement are to (1) increase consistency and comparability related to the reporting of fiduciary component units in circumstances in which a potential component unit does not have a governing board and the primary government performs the duties that a governing board typically would perform; (2) mitigate costs associated with the reporting of certain defined contribution pension plans, defined contribution other postemployment benefit (OPEB) plans, and employee benefit plans other than pension plans or OPEB plans (other employee benefit plans) as fiduciary component units in fiduciary fund financial statements; and (3) enhance the relevance, consistency, and comparability of the accounting and financial reporting for Internal Revenue Code (IRC) Section 457 deferred compensation plans (Section 457 plans) that meet the definition of a pension plan and for benefits provided through those plans. Paragraphs 4 and 5 of this Statement are effective immediately, and the remaining paragraphs of this Statement did not have a material effect on the financial statements. OCTA has not determined the effect of the remaining paragraphs of this Statement are statements.

2020 OCTA Board of Directors

2020 State Route 91 Advisory Committee

ones		ORANGE COUNTY TRA	ANSPORTATION AUTHORITY	
airman		Gene Hernandez	Donald P. Wagner	
Do		Vice Chairman	Michael Hennessey	
airman		Mark A. Murphy	Alternate	
ORS (IN ALPHABET	TICAL ORDER)	Tim Shaw		
Bartlett	Richard D. Murphy	Harry S. Sidhu		
Chaffee	Miguel Pulido	RIVERSIDE COUNTY T	RANSPORTATION COMMISSION	
Davies	Tim Shaw	Bob Magee	Kevin Jeffries	
ra Delgleize	Harry S. Sidhu	Chairman	Karen Spiegel	
el Hennessey	Michelle Steel	Brian Berkson	Wes Speake	
Hernandez	Donald P. Wagner	Berwin Hanna	Alternate	
oh Muller		CALIFORNIA DEPARTM	MENT OF TRANSPORTATION	
A. Murphy		Ryan Chamberlain	Ryan Chamberlain	
		District Director, Distri	ict 12, Ex-Officio	
n Chamberlain	and a su	Michael Beauchamp		
ernor's Ex-Officio Me	mber	District Director, Distri	ict 8, Ex-Officio	
EF EXECUTIVE OFFICE				
rrell E. Johnson		SAN BERNARDINO CO	OUNTY TRANSPORTATION AUTHORI	
ief Executive Officer		Ray Marquez		
		SBCTA, Ex-Officio		



550 South Main Street P.O. Box 14184 Orange, California 92863-1584

www.octa.net www.91expresslanes.com

(714) 560-OCTA

